Clients Served by City and Zip

As of 2025-03-18 11:23:01 Eastern Standard Time/EST • Generated by Aimee Lowry

Filtered By

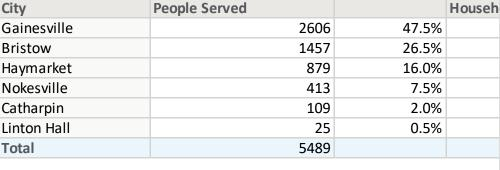
Show: All pantry service deliveries

Date Field: Service Delivery Date equals Custom (1/1/2025 to 2/28/2025)

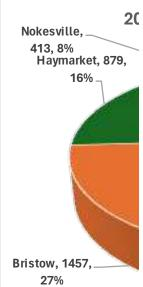
Pantry Service equals Food Distribution, Gift Cards

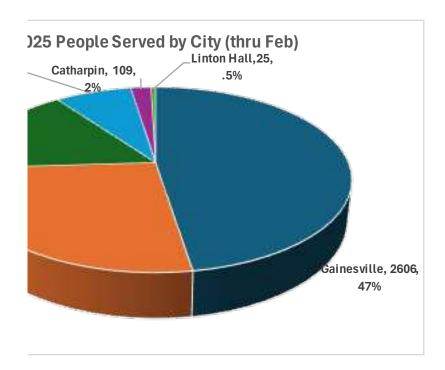
Delivery Status equals Service Delivered

City	People Served		Househ
Gainesville	2606	47.5%	
Bristow	1457	26.5%	
Haymarket	879	16.0%	
Nokesville	413	7.5%	
Catharpin	109	2.0%	
Linton Hall	25	0.5%	
Total	5489		



Confidential Information - Do Not Distribute Copyright © 2000-2025 salesforce.com, inc. All rights reserved.





BoD - Clients Served by Age Group

As of 2025-03-18 11:13:38 Eastern Standard Time/EST • Generated by Aimee Low

Filtered By

Show: All pantry service deliveries

Date Field: Service Delivery Date equals Current CY (1/1/2025 to 12/31/2025)

Pantry Service equals Food Distribution, Gift Cards

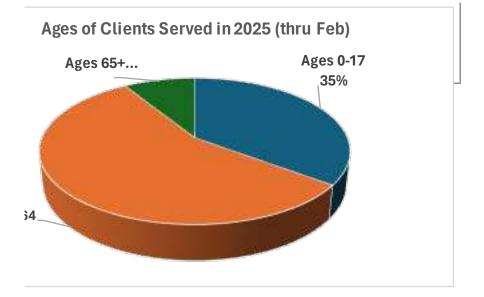
Delivery Status equals Service Delivered

Service Delivery Date ↑	Ages 0-17	Ages 18-64
Total	1932	3071
January 2025	942	1486
February 2025	990	1585

Confidential Information - Do Not Distribute Copyright © 2000-2025 salesforce.com, inc. All rights reserved.

> Ages 18-6 56%

Ages 65+		Record Count	
	486		1295
	247		638
	239		657



People Served by Year

As of 2025-03-18 11:09:17 Eastern Standard Time/EST • Generated by Aimee Lowry

Filtered By

Show: All pantry service deliveries

Pantry Service equals Food Distribution, Gift Cards

Delivery Status equals Service Delivered

Service Delivery Date ↑	Record Count	Sum of Household Siz
CY2014	6,444	29905
CY2015	5,890	27322
CY2016	5,451	24963
CY2017	5,381	24242
CY2018	4,823	20514
CY2019	4,626	19038
CY2020	7,566	30723
CY2021	8,167	32561
CY2022	9,295	36972
CY2023	13,881	59760
CY2024	9,301	39790
CY2025	1,716	7241
Total	82541	353031

Confidential Information - Do Not Distribute Copyright © 2000-2025 salesforce.com, inc. All rights reserved.

